LA-UR-

Approved for public release; distribution is unlimited.

Title: Author(s): Intended for:



Los Alamos National Laboratory, an affirmative action/equal opportunity employer, is operated by the Los Alamos National Security, LLC for the National Nuclear Security Administration of the U.S. Department of Energy under contract DE-AC52-06NA25396. By acceptance of this article, the publisher recognizes that the U.S. Government retains a nonexclusive, royalty-free license to publish or reproduce the published form of this contribution, or to allow others to do so, for U.S. Government purposes. Los Alamos National Laboratory requests that the publisher identify this article as work performed under the auspices of the U.S. Department of Energy. Los Alamos National Laboratory does not endorse the viewpoint of a publication or guarantee its technical correctness.

LA-UR-11-02767

MCNP6 Unstructured Mesh Capability

Roger L. Martz

First New Mexico Workshop on Monte Carlo for Particle Therapy Treatment Planning

May 2011



UNCLASSIFIED

Slide 1



MCNP6 Unstructured Mesh Capability

Abstract

This presentation presents an overview of MCNP6's unstructured mesh capability in contrast to the legacy constructive solid geometry capability with an emphasis on how it applies to medical physics and some other select applications. Some results are presented to demonstrate its validity and computational performance.



UNCLASSIFIED





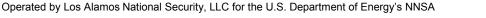
MCNP6 Unstructured Mesh Capability

Talk Highlights

- More accurate representation of difficult geometry models
- Difficult models are easier to build
- Better visualization geometry & results
- Faster Calculations



UNCLASSIFIED





Something Old, Something New



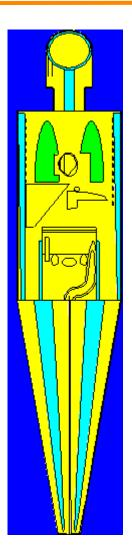
UNCLASSIFIED

Slide 4



CSG – Constructive Solid Geometry

- First and second degree surfaces of analytical geometry and elliptical tori combined with Boolean operations
- Can create analytical models of the human body
 - MIRD human male
 - 40+ discrete cells
 - 3 Materials (D. Krstic and D. Nikezic, U. of Kragujevac, Serbia)





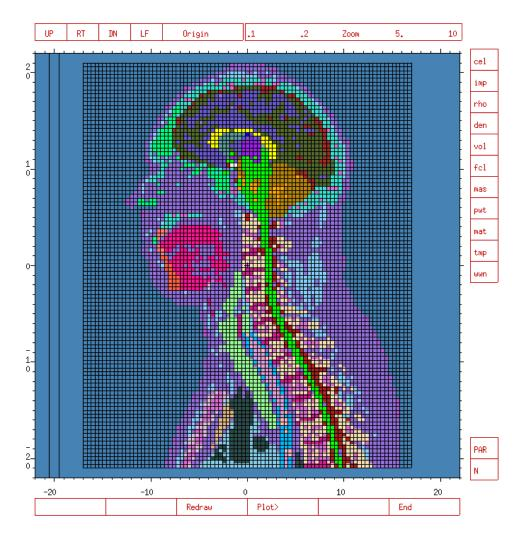
UNCLASSIFIED



Lattice Geometry

- Voxel Phantom of VIP-Man head and upper torso
- 147 x 86 x 105 voxels (1,327,4100)
- 2 x 2 x 2 mm
- 41 materials / organs

(By George Xu, RPI, xug2@rpi.edu)





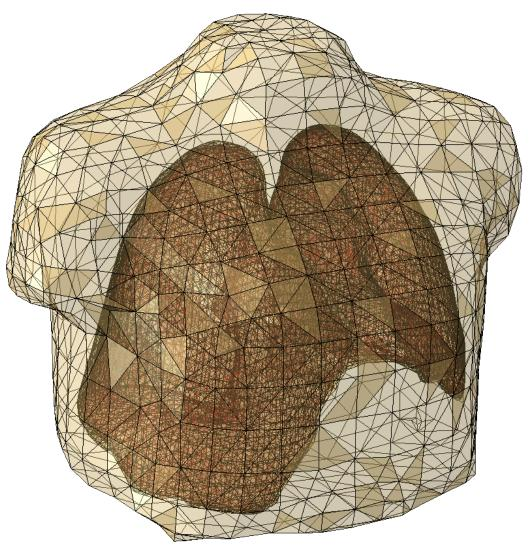
UNCLASSIFIED

Slide 6



Unstructured Mesh Model: Chest & Lung

- More realistic
- 1st Order tetrahedra
 - Lungs 30320
 - Chest 38349
 - Total -- 68669
- Courtesy George Xu, RPI, xug2@rpi.edu





UNCLASSIFIED

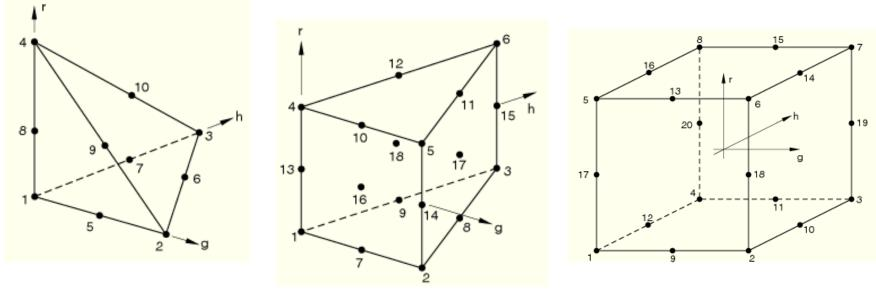


Slide 7

Unstructured Mesh: Finite Elements

The smallest building blocks

 Unstructured polyhedrons with 4-, 5-, and 6-sides or faces generated by the ABAQUS[®] finite element program. Surfaces may be bilinear or quadratic depending on the number of nodes.





UNCLASSIFIED

Slide 8



CAD vs. CAE: A Simple View

- **CAD Computer Aided Design**
- **CAE Computer Aided Engineering**
- Both utilized solid modeling engines.
- Some CAD tools may generate a mesh.
- CAE tools generate a mesh since they are integrated with finite element methods that generally support thermo-mechanical design, analysis, and simulation.
 - CAE is CAD on steroids



UNCLASSIFIED





Comments on Terminology

CAE tools have a well-established set of terminology that is different from MCNP terminology.

 NOTE: Some of the terminology may seem "different" from what MCNP users are accustomed. This arises due to the way the CAE / finite element users in the structural mechanics world have defined things. I have chosen to use their definitions where appropriate.



UNCLASSIFIED





Object Definitions

- Mesh the collection of finite elements comprising the entire model.
- Elsets a collection of elements or a sub-set of the mesh associated with a specific tag, label, or name.
- Part the smallest geometric object created in the Abaqus CAE/tool.
- Section a part segment or portion of a part
- Instance a copy of a part used when constructing an assembly.
- Assembly the largest geometric object created in the Abaqus CAE/tool.
- Pseudo-cell an elset that has been mapped to an MCNP cell.
 - Meaning "cell like"
 - I-Cell (inferred cell)



UNCLASSIFIED



Constructing A Mesh Geometry



UNCLASSIFIED

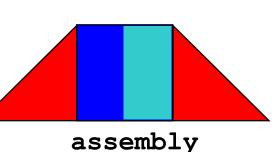
Slide 12



Constructing A Mesh Geometry: In The CAE Tool

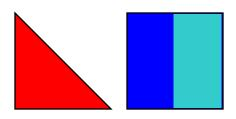
Creating with ABAQUS

- The final model is an "assembly" constructed with "instances" of "parts"
- Each "part" can consist of
 - a single segment of one homogeneous material
 - multiple segments of different homogeneous materials
- Each "part" can be meshed independently
- The mesh representation in MCNP is for the assembly





UNCLASSIFIED



parts

Slide 13

Constructing A Mesh Geometry: In The CAE Tool

- Elements may be "tagged" with information by creating element sets (elsets).
- Each part must contain two data elsets:
 - material sets
 - statistic sets
- A third data elset will be optional in the near future:
 - volume source sets
- Materials should be numbered consecutively from 1 and meaningful material names should be defined.



UNCLASSIFIED





Constructing A Mesh Geometry: Pseudo-Cells

- Each homogeneous region in the mesh is referred to as a pseudo-cell or inferred cell.
- Want to map the mesh pseudo-cell to a legacy MCNP cell for things like cell-based tallies, variance reduction, and material assignment.




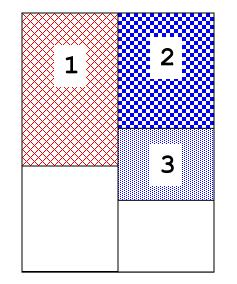
UNCLASSIFIED

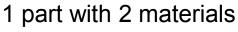
Slide 15



Constructing A Mesh Geometry: Pseudo-Cell Example







3 defined & 2 undefined statistical regions

5 pseudo-cells (always consecutively numbered internally from 1)

3

5

1

MCNP will tag untagged elements.



UNCLASSIFIED

Slide 16



Constructing A Mesh Geometry: Putting It Together

- An MCNP universe comprised of the mesh and a background cell.
 - May not contain any other lower universes
 - Referred to as a "mesh universe" or "embedded universe"

Background Cell

- The only other cell permitted in the mesh universe with the embedded mesh geometry.
- Serves as the background material that surrounds the mesh.
- Particles can track through this cell as they enter and leave the mesh.
- Serves as a "buffer" region between the mesh and the remaining CSG in the model.



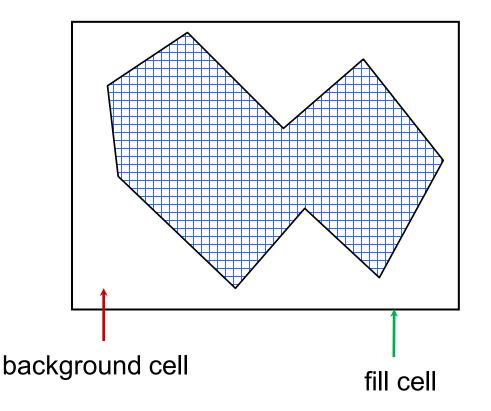
UNCLASSIFIED





Constructing A Mesh Geometry: Mesh Universe

Mesh universe with rectangular background cell and mesh





UNCLASSIFIED

Slide 18



Constructing A Mesh Geometry: Alternatives

- Other CAE tools can write an ABAQUS "inp" file.
- Programs exist to convert different data formats to a format that ABAQUS and other CAE tools can read. Examples follow.
- The ABAQUS "inp" file format is well defined. If the raw data exists, it is easy to convert it to the ABAQUS "inp" file format.



UNCLASSIFIED

Slide 19




Constructing A Mesh Geometry: Times Square Model


Geometry based on 3D data sets (from LIDAR)

 \equiv

This building-based model of Times Square, NY, includes explicit exterior walls and hollow interiors.







UNCLASSIFIED

Slide 20




Constructing A Mesh Geometry: Asteroid Itokawa


Itokawa is an basalt asteroid measuring 535 x 294 x 209 meters.

Unstructured mesh geometry used for asteroid ablation and deflection studies.

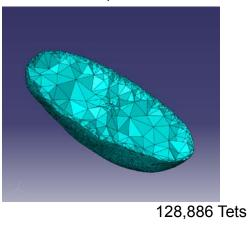
Used Nagasaki neutron source (18-22 kT) to calculate energy deposition in MCNP.



NASA steriolithographic data collected from Goldstone Radio Telescope.

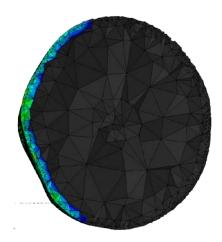


Energy deposition on surface and interior (~12 m) of asteroid.



UNCLASSIFIED

76 Meg for Mesh







Requirements & Restrictions



UNCLASSIFIED

Slide 22



Requirements & Restrictions: Embedded Object

Mesh geometry co-exists with MCNP cell-based geometry.

- read from separate input file
- MCNP input is often fairly small
- Implemented as a universe.
- Ultimately, "many" instances of the same mesh or instances of "several" different mesh.
 - Currently, one instance of one mesh has been tested.
 - Coding not currently in place to support results on multiple instances or work with multiple mesh files simultaneously. Planned for near future.



UNCLASSIFIED

Slide 23



Requirements & Restrictions: Element Types

Parts contain certain combinations of element types:

- only tetrahedra
- only prisms (pentahedra)
- only hexahedra
- prisms & hexahedra



UNCLASSIFIED





Requirements & Restrictions: Naming & Numbering

When Creating Element Sets – elsets

Required name format: ????AAAA????_BBB

where **AAAA** is one of the keywords:

material

statistic

_BBB is the set number following an underscore character

???? are any other character or groups of characters



UNCLASSIFIED

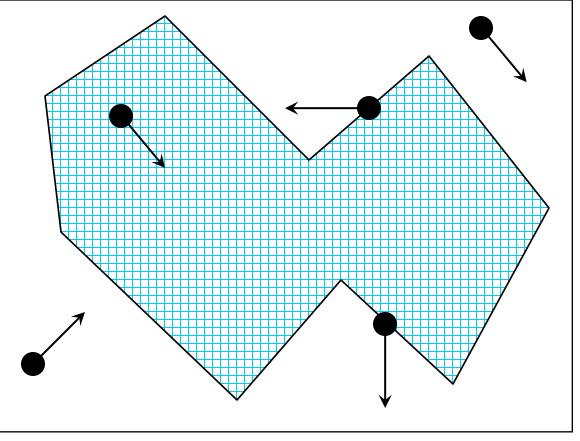
Slide 25



Requirements & Restrictions: Irregular Mesh Body

Tracking considerations:

- 1. Outside hitting
- 2. Outside missing
- 3. Inside
- 4. Leaving cleanly
- 5. Re-entrant



mesh universe / fill cell



UNCLASSIFIED

Slide 26



Requirements & Restrictions: Assembling Parts

Two Basic Scenarios

- Parts/Instances sharing a (flat) surface but not nodes.
- Parts/Instances trying to share a curved surface, resulting in overlaps and gaps.



UNCLASSIFIED

Slide 27



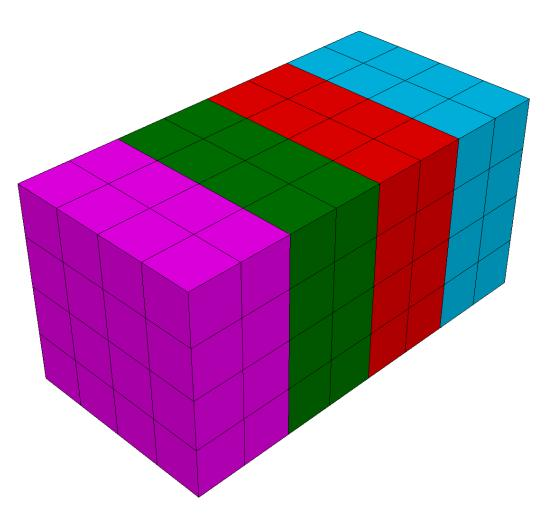
LA-UR-11-02767

Requirements & Restrictions: Flat Surfaces

4 Parts

3 Contact Surfaces

Redundant nodes on each contact surface





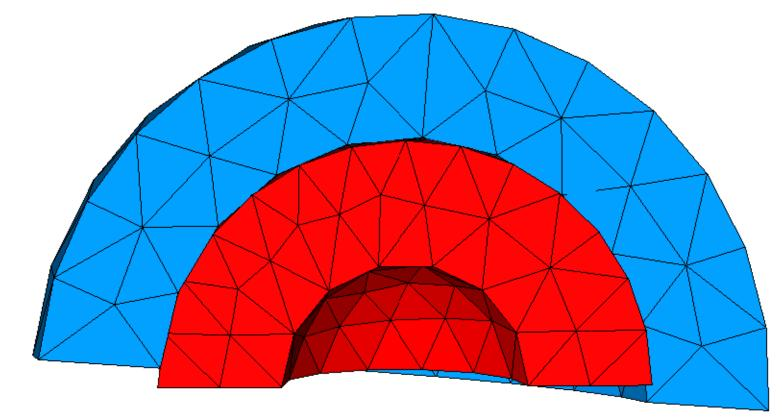
UNCLASSIFIED

Slide 28



Requirements & Restrictions: Curved Surfaces

Two Parts On A Curved Surface






UNCLASSIFIED

Slide 29



Requirements & Restrictions: Curved Surfaces

Gaps & Overlaps





UNCLASSIFIED

Slide 30



Requirements & Restrictions: User Discretion

Modeling Considerations or "Style" Dictate Tracking Implementation

- One part model with possibly many material sections
 - quickest when tracking from element to element (use nearest neighbor search)
- Multi-part model with flat-surface contact pairs
 - more work required to find the next element on the other side of the contact surface
- Multi-part model with overlaps and gaps / re-entrant surfaces
 - most work required; may need to look at all surface elements



UNCLASSIFIED

User has control over the model

Slide 31



Requirements & Restrictions: Results

- Path length estimates of flux, energy deposition, and/or fission energy deposition by mesh element
 - Referred to as "elemental edits"
 - NO statistical uncertainties on results
 - Results output (including mesh geometry) in a special file
 - Dictates tracking implementation
 - Path length estimation (like MCNP) produces result in each mesh element through which the particle tracks.
 - Surface-to-surface tracking is not efficient in producing results in the mesh, but is desirable for transport speed up where edits aren't needed.

- Still need to connect to dose conversion cards



UNCLASSIFIED

Slide 32



Tracking On The Mesh



UNCLASSIFIED

Slide 33



Unstructured Mesh Tracking

- Ultimately, there will be at least two types of tracking implemented on the unstructured mesh:
- Element-to-element
- Surface-to-surface

They primarily differ on the "granularity" of the geometry they use.

(see the next two slides for details)



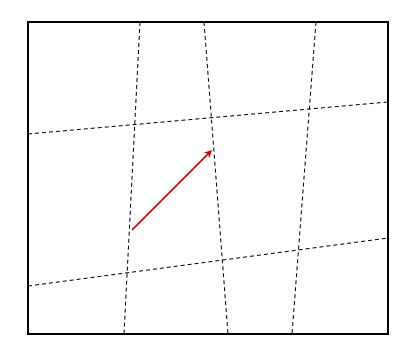
UNCLASSIFIED

Slide 34



Element-to-Element Tracking

- Tracking is from face-to-face of the element (barring a collision event or any other event that MCNP checks such as distance to dxtran surface).
- Path length results are collected for each element that the particle travels through.



12-element part



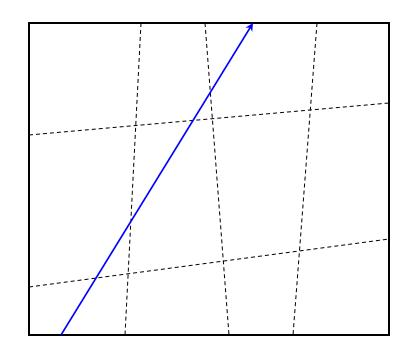
UNCLASSIFIED

Slide 35



Surface-to-Surface Tracking

- Tracking is from surface-tosurface of the part (barring a collision event or any other event that MCNP checks such as distance to dxtran surface).
- No path length results are collected on the elements.



12-element part



UNCLASSIFIED

Slide 36



Godiva Benchmark Example



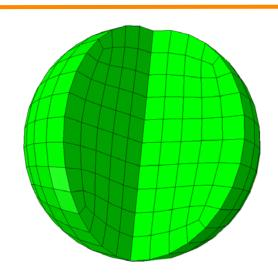
UNCLASSIFIED

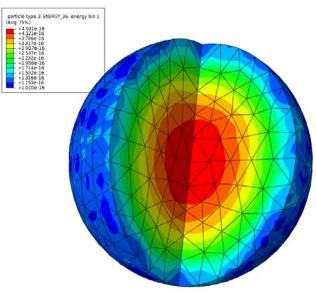
Slide 37



Godiva: Highly Enriched Uranium Sphere

- Criticality benchmark
 - Well understood
 - Poses a challenge for mesh with its curved surface
- MCNP Calculations
 - ENDF/B-VII cross sections
 - Mode n, p
 - 300 histories / cycle
 - 100 inactive cycles
 - 900 active cycles
 - 64-bit Redhat 5
 - Intel Xeon X5450 @ 3.0 GHz





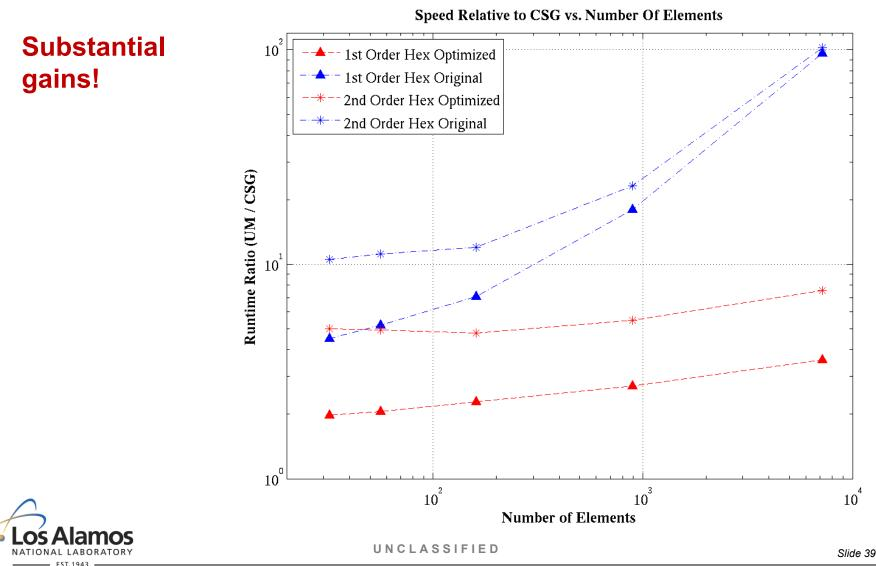


UNCLASSIFIED

Slide 38

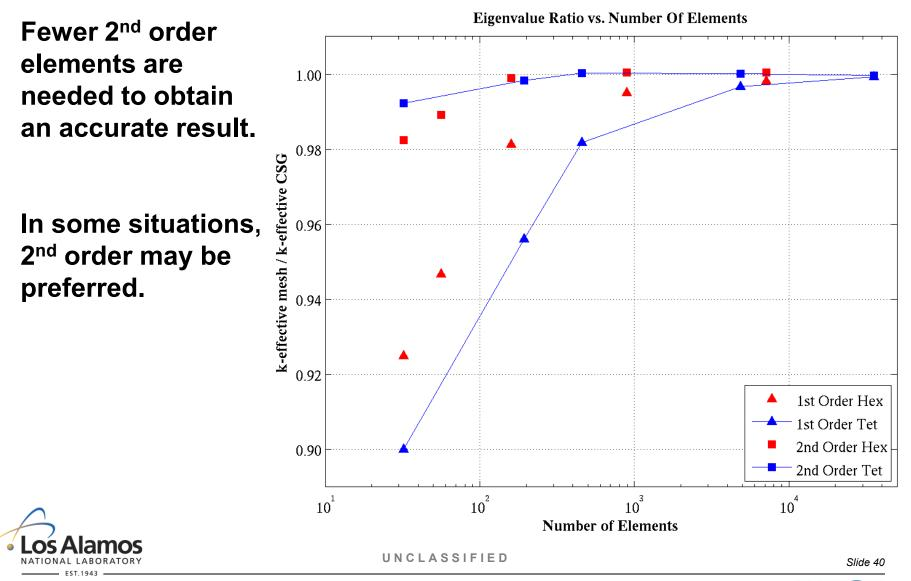


Godiva: Speed Up Improvements





Godiva: K-Effective Ratio vs. Number of Elements



Osaka Benchmark Example



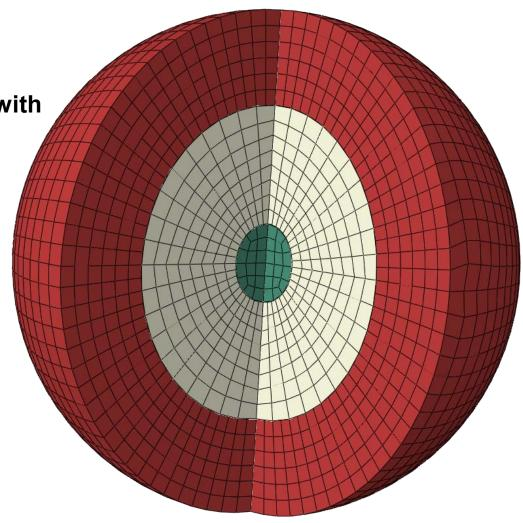
UNCLASSIFIED

Slide 41



Osaka: Fusion Neutronics Shielding Benchmark

- Fixed Source Calculation
- Well understood
- Poses a challenge for mesh with its overlaps & gaps
- MCNP Calculations
- ENDF/B-VII cross sections
- Mode n
- 64-bit Chaos Linux
- AMD Opteron @ 2.3 GHz



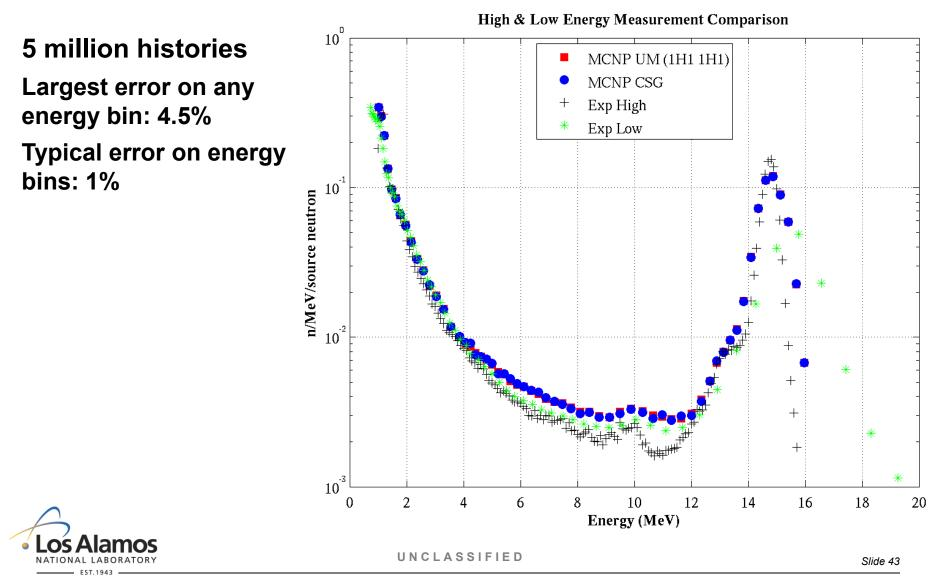


UNCLASSIFIED

Slide 42



Osaka: Neutron Leakage Comparison w/ Experiment





Osaka: Neutron Leakage Comparison -- Tetrahedra

Туре	Elements	% Volume Change	% Leakage Change
1 st Order	4011	-3.524	2.646
	6674	-1.818	4.294
	10651	-1.533	2.607
	17971	-1.122	2.629
	118256	-0.3305	0.8581
2 nd Order	4011	-0.01982	2.528
	6674	-0.003497	4.358
	10651	-0.002331	2.562
	17971	-0.001166	2.531
	118256	0.0	0.9009



250,000 histories per calculation

UNCLASSIFIED

Slide 44



Unstructured Human Torso

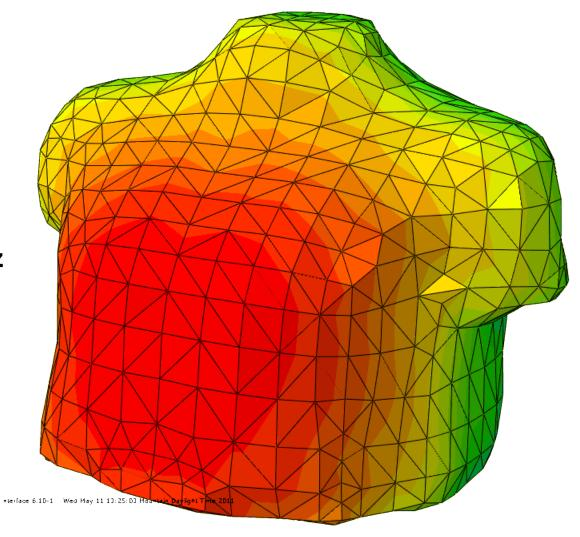


UNCLASSIFIED

Slide 45



- ⁶⁰Co Source
- Mono-directional beam
- 100 million histories
- 80.2 min with single AMD Opteron processor @ 2.3 GHz

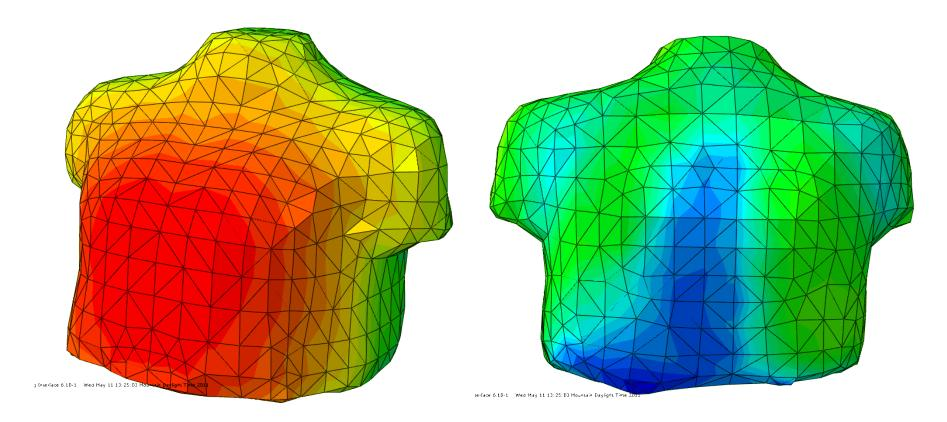




UNCLASSIFIED

Slide 46



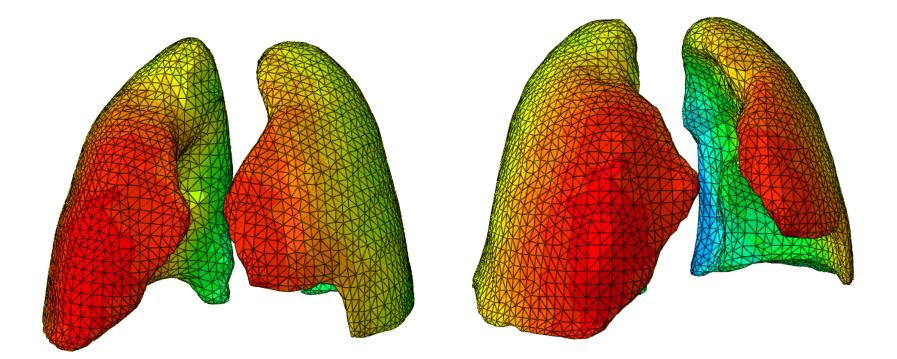




UNCLASSIFIED

Slide 47



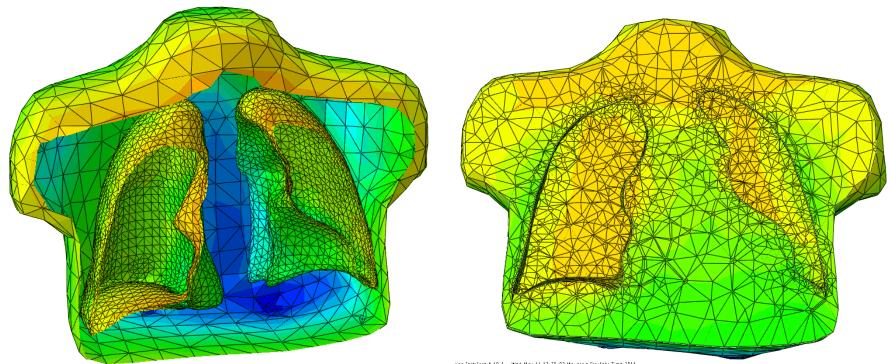




UNCLASSIFIED

Slide 48





x/Scripting Interface 6.10-1 Wed May 11 13: 25:03 Mountain Daylight Time 2011

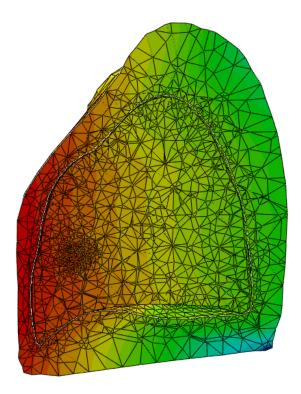
ting Interface 6:10-1 - Wed May 11 13:25:03 Mountain Daylight Time 2011

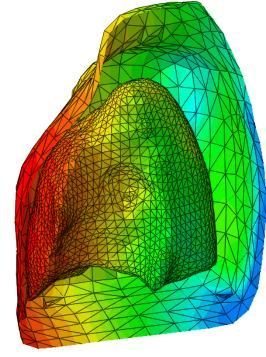


UNCLASSIFIED

Slide 49







d May 11 13:25:03 Mountain Daylight Time 2011



UNCLASSIFIED

Slide 50



Last Words



UNCLASSIFIED

Slide 51



Last Words

More Work To Do

- Connecting to other features (in progress)
- More V&V



UNCLASSIFIED

Slide 52





Conclusion

Unstructured mesh capability shows great promise



UNCLASSIFIED

Slide 53



Acknowledgements

Other Contributors To This Work

- Karen Kelley
- Steven McCready
- David Crane
- Tim Goorley
- Ryan Clement
- Chelsea D'Angelo
- Casey Anderson



UNCLASSIFIED

Slide 54



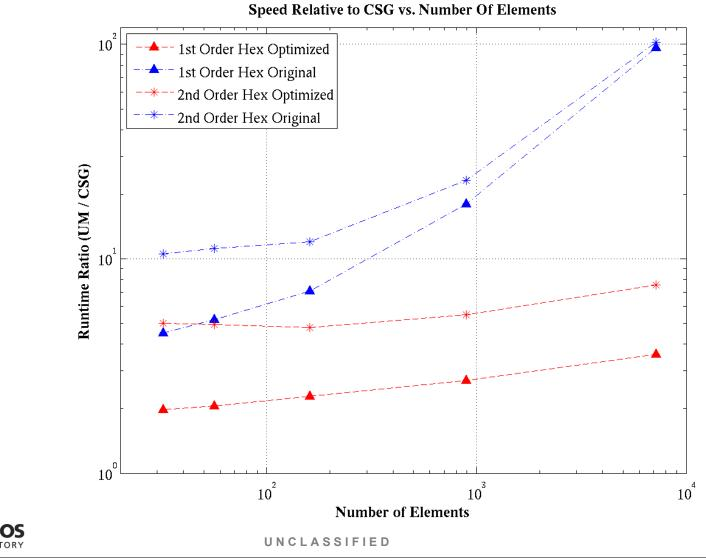
Extra Slides



UNCLASSIFIED

Slide 55





Operated by Los Alamos National Security, LLC for the U.S. Department of Energy's NNSA



Slide 56



UNCLASSIFIED

Slide 57





UNCLASSIFIED

Slide 58





UNCLASSIFIED

Slide 59

